

Russell Investments Overseas Equity Pool June 30, 2024

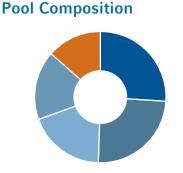
Target

26.0%

24.5%

19.0%

17.0%



Sub-adviser

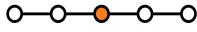
- Wellington Management Canada
- ULC Intermede Investment Partners
- Limited
- Numeric Investors LLC
- Russell Investments

Pzena Investment Management, LLC 13.5%

Please see the prospectus for an explanation of the investment styles and risks of investing in a mutual fund.

Sub-advisers are current as of the report end date and are subject to change. Russell Investments has the right to engage or terminate a sub-adviser at any time and without notice.

Risk Tolerance



Low-Medium Medium Medium-High High Low

Fund Facts

Series Inception Date : 01/08/2001

MER: 2.45%

Total Fund Assets : \$294.75 M

Annualized std. dev. 3 yr : 13.03%

CORPORATE CLASS: A similar corporate class fund is available.

As of March 31, 2024. Management expense ratio (MER) is based on total expenses (excluding commissions and other portfolio transaction costs) for the stated period and is expressed as an annualized percentage of daily average net asset value during the period.

Reflects the annual rate at which dividends are being paid. It is the weighted average of each stock's annual dividend rate (including any one time special dividends) divided by the price of the stock as of May 31, 2024.

Investment management fees, expenses and taxes are not included in this calculation that would have decreased the yield shown. Dividend yields can change based on the performance of underlying stocks.

Std. dev. = standard deviation. For definition of terms please visit

https://russellinvestments.com/ca/glossary-ofterms.

Fund Objective

To provide total return and diversification by investing principally in equity securities issued by non-Canadian and non-U.S. companies listed on recognized stock exchanges, and fixed income securities issued by non- Canadian and non-U.S. governments and companies.

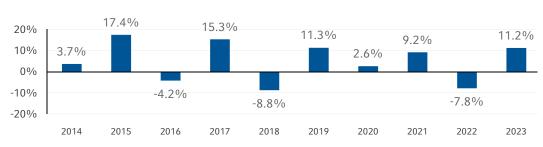
Investment Strategy

Russell Investments Overseas Equity Pool (The Fund) invests primarily in securities of issuers located in countries other than the U.S. and Canada, but may invest in other countries, including emerging markets. The Fund uses the following investment styles: market-oriented, value, small capitalization, growth and quality.

Performance Review

	1	3	6	Year to	1	3	5	10	Since
	month	months	months	date	year	years	years	years	inception
Series B	-2.6%	-1.1%	5.4%	5.4%	8.6%	3.3%	4.9%	4.6%	2.0%

Annual Returns



All Performance shown are only for Series B and are net of fees and expenses. Annual returns are calendar year returns for the last ten years or since inception if the Fund has been offering securities by way of prospectus for more than one year but less than 10 years. Performance is annualized except for periods of less than one year.

Ten Largest Holdings

Holdings	Weight	Secto
Novo Nordisk A/S	2.0%	Finan
Taiwan Semiconductor Manufacturing Co Ltd	2.0%	Indus
Asml Holding Nv	1.2%	Infor
Shell Plc	1.1%	Healt
Deutsche Boerse Ag	1.1%	Cons
Industria De Diseno Textil Sa	1.0%	Consi
Schneider Electric Se	1.0%	Mate
Linde Plc	1.0%	Comr
Tencent Holdings Ltd	1.0%	Energ
Nestle Sa	1.0%	Utiliti
		<u> </u>

Cash holdings are included in the calculation of weights, b excluded from the holdings list. In instances where another Russell Investments fund is held, look-through is conducted to underlying securities.

Holdings by sector

ht	Sector	Weight
%	Financials	20.5%
%	Industrials	16.7%
%	Information Technology	11.4%
%	Health Care	11.3%
%	Consumer Discretionary	11.0%
%	Consumer Staples	8.8%
%	Materials	6.7%
%	Communication Services	6.0%
%	Energy	4.1%
%	Utilities	2.4%
but	Real Estate	1.1%
DUL	Other	0.0%

This list does not include unclassified securities and may not add to 100%. Other includes investment vehicles not falling within one of the top nine sectors listed above.

Russell Investments

June 30, 2024 Russell Investments Overseas Equity Pool Regional Weights

Region	Weight
Europe ex UK	46.6%
Japan	18.8%
United Kingdom	14.0%
Emerging Markets	8.5%
Asia ex Japan	3.9%
Australia/New Zealand	3.4%
United States	3.3%
Canada	1.4%

Fund Codes (FRC)

	Trust	Class
B (front load)	521	2022
F (fee based)	522	2027
0	414	5002

For additional Series Fund Codes, visit www.russellinvestments.com/ca/fundcodes

This list does not include unclassified securities and may not add to 100%

Important Information

Commissions, trailing commissions, management fees and expenses all may be associated with mutual fund investments. Please read the prospectus before investing. The indicated rates of returns are the historical annual compounded total returns including changes in unit/share value and reinvestment of all dividends or distributions and does not take into account sales, redemption, distribution or optional charges or income taxes payable by any security holder that would have reduced returns. Mutual Funds are not guaranteed, their values change frequently and past performance may not be repeated.

As with all mutual funds, investment in this mutual fund contains risks that may make it unsuitable for investors, depending on their investment objectives and risk tolerance. If the fund does not perform as intended, an investor may experience a loss of part or all of their principal invested. Please read the prospectus of this fund for a detailed description of the risks involved in this investment.

Copyright © Russell Investments Canada Limited 2024. All rights reserved.

Frank Russell Company is the owner of the Russell trademarks contained in this material and all trademark rights related to the Russell trademarks, which the members of the Russell Investments group of companies are permitted to use under license from Frank Russell Company. The members of the Russell Investments group of companies are not affiliated in any manner with Frank Russell Company or any entity operating under the "FTSE RUSSELL" brand.

Russell Investments is the operating name of a group of companies under common management, including Russell Investments Canada Limited. Russell Investments' ownership is composed of a majority stake held by funds managed by TA Associates Management, L.P., with a significant minority stake held by funds managed by Reverence Capital Partners, L.P. Certain of Russell Investments' employees and Hamilton Lane Advisors, LLC also hold minority, non-controlling, ownership stakes.

Upon request, we will provide our publications in accessible formats in a timely manner, depending upon document specifications. Date of first publication: July 2024